Environmental Disclosure Information – Quarterly Comparisons

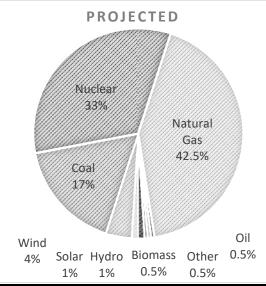
Town Square Energy East, LLC

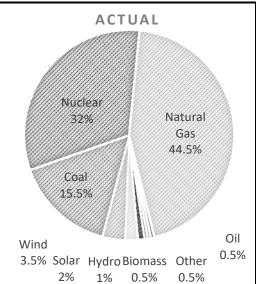
Projected Data for the 2024 Calendar Year

Actual Data for the Period 01/01/24 to 9/30/24

Generation Resource Mix -

A comparison between the sources of generation projected to be used to generate this product and the actual resources used during this period.



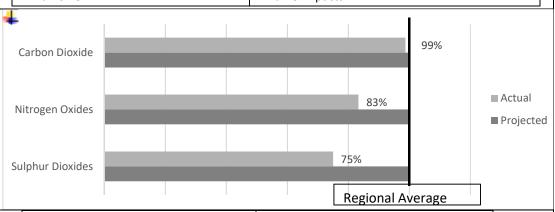


Environmental Characteristics-

A description of the characteristics associated with each possible generation resource.

| | · | |
|-----------------------------|-------------------------------|--|
| Biomass Power | Air Emissions and Solid Waste | |
| Coal Power | Air Emissions and Solid Waste | |
| Hydro Power | Wildlife Impacts | |
| Natural Gas Power | Air Emissions and Solid Waste | |
| Nuclear Power | Radioactive Waste | |
| Oil Power | Air Emissions and Solid Waste | |
| Other Sources | Unknown Impacts | |
| Solar Power | No Significant Impacts | |
| Unknown Purchased Resources | Unknown Impacts | |
| Wind Power | Wildlife Impacts | |

Air Emissions –
Product-specific
projected and
actual air
emissions for this
period compared
to the regional
average air
emissions.



Radioactive Waste – Radioactive waste associated with the product.

| Type: Quantity: | | 1 |
|------------------------------|---------|----------------|
| High-Level Radioactive Waste | Unknown | Lbs./1,000 kWh |
| Low-Level Radioactive Waste | Unknown | Ft³/1,000 kWh |

With in-depth analysis, the environmental characteristics of any form of electric generation will reveal benefits as well as costs. For further information, contact Town Square Energy East, LLC at customercare@townsquareenergy.com or 1-877-430--0093.